#### **High Quality 410mm Width Electronic Metal Cash Drawer**

(M/N:ECD-410G-X)

#### **Features:**

4 or 5 adjustable Bill holders;

8 removable Coins holders;

Scratch resistant texture powder coat;

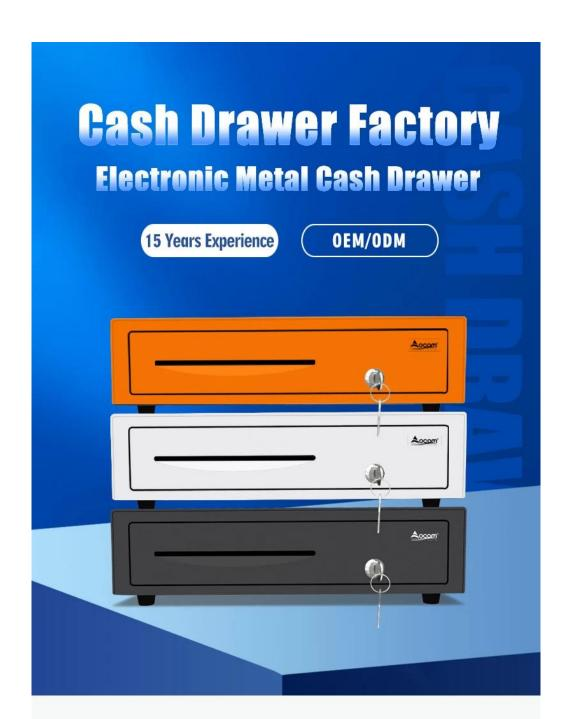
High impact ABS plastic;

3-position locks;

Tested to last beyond 1.5 million operations.

#### **Specification**

Model	ECD-410G-X			
Material	Flip top: 0.8mm SPCC powder spray the surface of cold rolled plate			
	Bottom: 1.0mm SECC			
Bill tray	Four position width: 84/84/84/mm			
	Five position width: 67/67/67/67mm			
	Five position width: 72/63/67/67mm standard			
	Length:186mm; Depth: 55mm			
Coin tray	8 removable position width: 82; Length: 57; Depth: 46			
Banknote	Front access slot for check			
Lock	3-position locks			
Power	12V / 24V for option			
Lifetime	Tested to be minimum 1.5 million cycles			
Interface	RJ11			
Color	Black or White			
Weight	5.6kg (net), 6.5kg (gross)			
Dimensions	410(W) x 415(L) x 110mm(H) (with feet of 13mm)			





4 or 5 Adjustable Bill Holders



8 Removable Coins Holders



Smooth Guide



Scratch Resistant Texture Powder Coat



A Media Slot



3-position Locks

### **Details Show**





# Removable Coins Tray

The cash drawer has a removable coin tray. The removable coin tray can be taken out separately for easy counting.

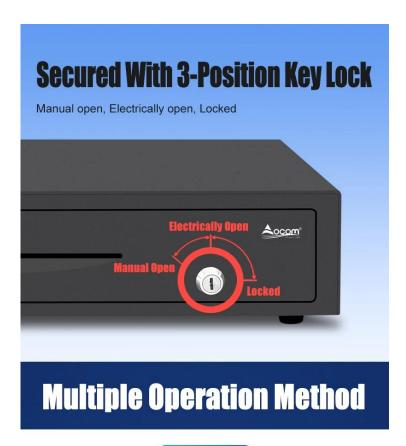


A media slot on the front panel for quick storage of large bill, checks, receipts and cards without opening drawer.

# **Over 1 Million Lifecycles**

Tested to over 1 milion opening/closing cycles, ensure smooth opening and closing.





#### **Method 1**

The cash drawer is used independently, turn the key, and the drawer will automatically pop open. Push the drawer to close automatically.



Connect to a receipt printer to use. When the cashier prints the receipt, the cash box can be automatically opened.



#### Method 3

Connect to computer to use. Need to buy a USB Trigger, set the relevant driver ports and hotkeys.



A removable cable interface at the bottom make it easy to replace the cable without disassembling the bottom plate.

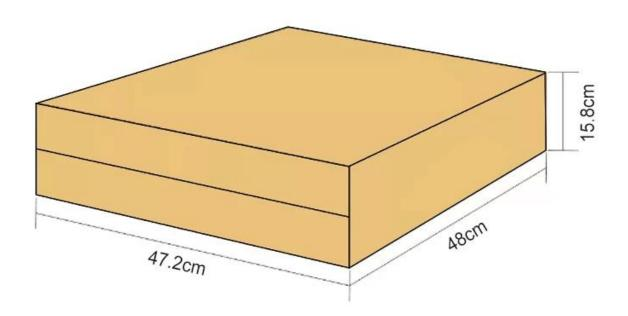


## **Strong Construction Design**

The load-bearing capacity exceeds 60KG. Cash drawer can bear heavy weight without any deformation even after long-term use.



# **Packing Size**







## **CUSTOM PROJECT**



Just provide your country or demand, and we will introduce you the product model that suits you

# **Application**



Bar



Restaurant



Coffee Store




Mile Tea Store

Convenience Store








Supermarket

Bakery



### **FACTORY STRENGTH**

#### Raw Materials And Semi-FG Products





### **Production Processing Equipment**





FG Warehouse





**Deliver The Shipment** 



